PHLX Nonstandard Expiration Pilot Program

NDXP

Annual Report

As part of the Pilot Program, the Exchange submits this Pilot Program report to the Commission (the "annual report"). The annual report contains an analysis of volume, open interest and trading patterns. In addition, for series that exceed certain minimum open interest parameters, the annual report will provide analysis of index price volatility and, if needed, share trading activity. The annual report is provided to the Commission on a confidential basis.

To date Nasdaq has not listed any end of month (EOM) nonstandard NDXP options. All NDXP data included in this report reflects only weekly expirations, except 3rd Friday. Data is consolidated across all exchanges that trade the products.

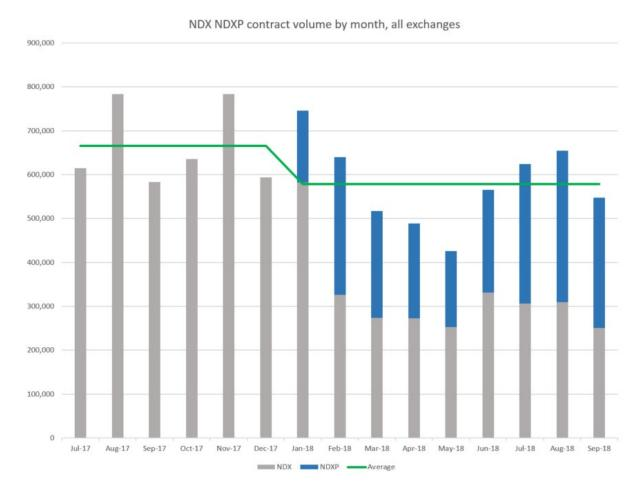
Analysis of Volume and Open Interest

For all weekly nonstandard expirations series (NDXP), this annual report provides volume and open interest data for each broad-based index overlying weekly expiration options.

In addition, the annual report contains the information noted for standard expiration Friday, a.m.-settled series (NDX), for the period covered in the annual report as well as for the six-month period prior to the initiation of the Pilot Program.

(1) Monthly volume aggregated for all Weekly Expiration series

After the introduction of NDXP (January 2018), monthly volume for the class (NDX and NDXP) fell from 665,834 contracts per month to 578,832 contracts per month, a 13% decline.

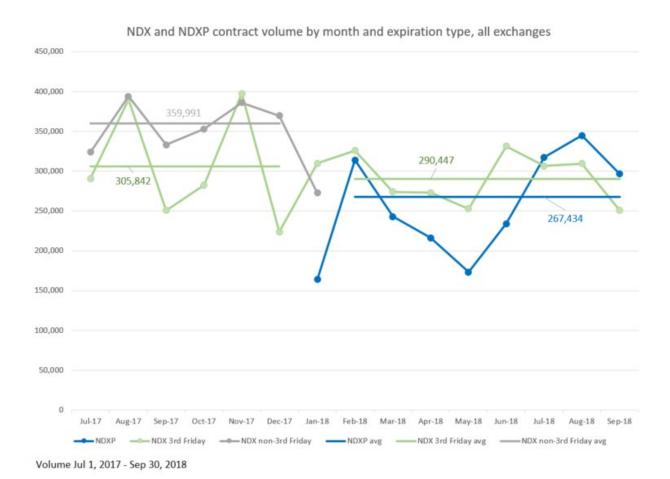


Contract volume by month, all exchanges

Month	NDX	NDXP	Total	Average
Jul-17	614,878	0	614,878	665,834
Aug-17	783,976	0	783,976	665,834
Sep-17	583,680	0	583,680	665,834
Oct-17	635,576	0	635,576	665,834
Nov-17	783,388	0	783,388	665,834
Dec-17	593,504	0	593,504	665,834
Jan-18	582,456	163,990	746,446	578,832
Feb-18	325,908	314,060	639,968	578,832
Mar-18	273,912	243,016	516,928	578,832
Apr-18	272,914	216,280	489,194	578,832
May-18	252,708	173,304	426,012	578,832
Jun-18	331,264	234,098	565,362	578,832
Jul-18	306,550	317,458	624,008	578,832
Aug-18	309,646	344,652	654,298	578,832
Sep-18	250,670	296,606	547,276	578,832

Volume Jul 1, 2017 - Sep 30, 2018

Before the introduction of NDXP, NDX volume included regular Friday expirations as well as 3rd Friday expirations. Nasdaq discontinued regular Friday expirations of NDX after NDXP was introduced. Regular Friday expirations of NDX averaged 359,991 contracts per month in the 6 months before they were discontinued. Since introduction, NDXP has averaged 267,434 contracts per month, 26% below the level for NDX regular Friday expirations. NDX 3rd Friday expirations also declined from 305,842 contracts per month to 290,447 contracts per month.



NDX and NDXP volume by month, by expiration type, all exchanges

Month	NDXP	NDX 3rd Friday	NDX non-3rd Friday	Total
Jul-17		290,888	323,990	614,878
Aug-17		389,880	394,096	783,976
Sep-17		250,674	333,006	583,680
Oct-17		282,576	353,000	635,576
Nov-17		397,218	386,170	783,388
Dec-17		223,818	369,686	593,504
Jan-18	163,990	309,790	272,666	746,446
Feb-18	314,060	325,908		639,968
Mar-18	243,016	273,912		516,928
Apr-18	216,280	272,914		489,194
May-18	173,304	252,708		426,012
Jun-18	234,098	331,264		565,362
Jul-18	317,458	306,550		624,008
Aug-18	344,652	309,646		654,298
Sep-18	296,606	250,670		547,276

Volume Jul 1, 2017 - Sep 30, 2018

(2) Volume in Weekly Expiration series aggregated by expiration date

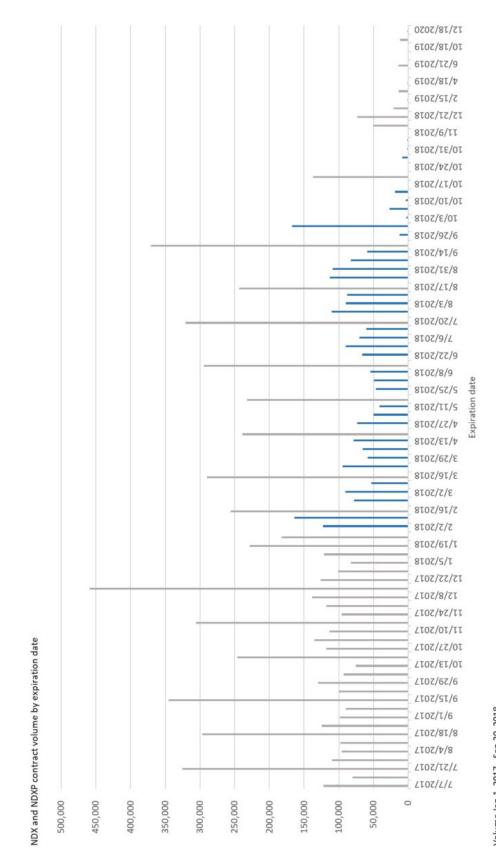
Evaluation data		ation date
Expiration date	NDXP	Expiration day
2/2/2018	122,948	Friday
2/9/2018	163,880	Friday
2/23/2018	77,960	Friday
3/2/2018	90,830	Friday
3/9/2018	53,206	Friday
3/23/2018	94,770	Friday
3/29/2018	58,116	Thursday
4/6/2018	65,810	Friday
4/13/2018	78,978	Friday
4/27/2018	73,536	Friday
5/4/2018	49,740	Friday
5/11/2018	41,220	Friday
5/25/2018	46,416	Friday
6/1/2018	49,484	Friday
6/8/2018	54,170	Friday
6/22/2018	66,368	Friday
6/29/2018	90,040	Friday
7/6/2018	69,942	Friday
7/13/2018	60,350	Friday
7/27/2018	110,478	Friday
8/3/2018	90,200	Friday
8/10/2018	88,032	Friday
8/24/2018	112,810	Friday
8/31/2018	108,782	Frida
9/7/2018	82,520	Friday
9/14/2018	58,738	Friday
9/26/2018	12,486	Wednesday
9/28/2018	167,618	Friday
10/3/2018	2,814	Wednesday
10/5/2018	26,888	Friday
10/10/2018	2,950	Wednesday
10/12/2018	18,792	Friday
10/17/2018	248	Wednesday
10/24/2018	940	Wednesday
10/26/2018	8,402	Friday
10/31/2018	1,320	Wednesday
11/2/2018	1,582	Friday
11/9/2018	100	Friday
Volume Jan 1, 2017		

NDX 3rd Friday contract volume by expiration date				
Expiration date	NDX	Expiration day		
7/21/2017	325,300	3rd Friday		
8/18/2017	296,352	3rd Friday		
9/15/2017	345,250	3rd Friday		
10/20/2017	246,100	3rd Friday		
11/17/2017	305,468	3rd Friday		
12/15/2017	459,208	3rd Friday		
1/19/2018	228,008	3rd Friday		
2/16/2018	256,190	3rd Friday		
3/16/2018	290,100	3rd Friday		
4/20/2018	238,940	3rd Friday		
5/18/2018	232,476	3rd Friday		
6/15/2018	294,288	3rd Friday		
7/20/2018	321,010	3rd Friday		
8/17/2018	243,408	3rd Friday		
9/21/2018	370,976	3rd Friday		
10/19/2018	137,166	3rd Friday		
11/16/2018	50,640	3rd Friday		
12/21/2018	73,508	3rd Friday		
1/18/2019	21,136	3rd Friday		
2/15/2019	1,558	3rd Friday		
3/15/2019	14,066	3rd Friday		
4/18/2019	1,024	3rd Friday		
5/17/2019	404	3rd Friday		
6/21/2019	13,762	3rd Friday		
9/20/2019	158	3rd Friday		
10/18/2019	154	3rd Friday		
12/20/2019	11,932	3rd Friday		
12/18/2020	1,478	3rd Friday		

Volume Jan 1, 2017 - Sep 30, 2018

NDX non-3rd Friday contract volume by expiration date				
Expiration date	NDX	Expiration day		
7/7/2017	121,716	Friday		
7/14/2017	80,228	Friday		
7/28/2017	109,454	Friday		
8/4/2017	95,942	Friday		
8/11/2017	97,736	Friday		
8/25/2017	124,484	Friday		
9/1/2017	98,544	Friday		
9/8/2017	90,122	Friday		
9/22/2017	99,730	Friday		
9/29/2017	129,980	Friday		
10/6/2017	93,314	Friday		
10/13/2017	75,248	Friday		
10/27/2017	117,896	Friday		
11/3/2017	135,036	Friday		
11/10/2017	113,578	Friday		
11/24/2017	95,948	Friday		
12/1/2017	118,188	Friday		
12/8/2017	138,314	Friday		
12/22/2017	126,052	Friday		
12/29/2017	100,978	Friday		
1/5/2018	82,702	Friday		
1/12/2018	121,190	Friday		
1/26/2018	182,438	Friday		

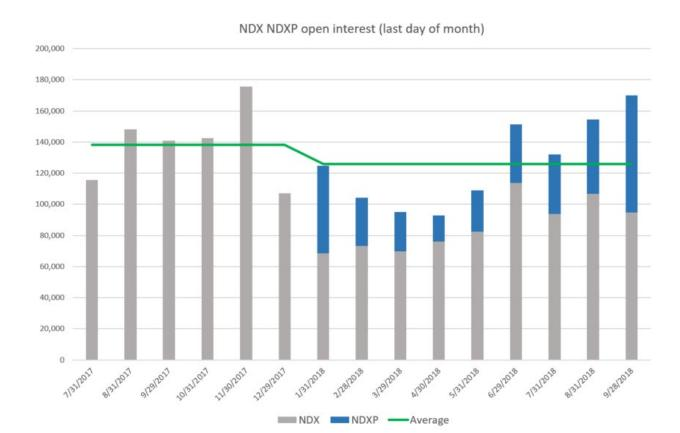
Volume Jan 1, 2017 - Sep 30, 2018



Volume Jan 1, 2017 - Sep 30, 2018

(3) Month-end open interest aggregated for all Weekly Expiration series

After the introduction of NDXP (January 2018), end of month open interest for the class (NDX and NDXP) fell from 138,250 contracts to 125,986 contracts, a 9% decline. Open interest appears to have recovered in recent months.



Open interest (last day of month)					
Month	NDX	NDXP	Sum	Avg	
7/31/2017	115,491		115,491	138,250	
8/31/2017	148,145		148,145	138,250	
9/29/2017	140,978		140,978	138,250	
10/31/2017	142,374		142,374	138,250	
11/30/2017	175,566		175,566	138,250	
12/29/2017	106,946		106,946	138,250	
1/31/2018	68,543	56,330	124,873	125,986	
2/28/2018	73,287	30,879	104,166	125,986	
3/29/2018	69,796	25,276	95,072	125,986	
4/30/2018	76,090	16,791	92,881	125,986	
5/31/2018	82,429	26,626	109,055	125,986	
6/29/2018	113,834	37,446	151,280	125,986	
7/31/2018	93,721	38,338	132,059	125,986	
8/31/2018	106,741	47,646	154,387	125,986	
9/28/2018	94,781	75,324	170,105	125,986	

(4) Month-end open interest for Weekly Expiration series aggregated by expiration date.

ALDUD			
Month	h end Open intere Expiration date	Open interest	Expiration day
1/31/2018	2/2/2018	30,512	Friday
1/31/2018	2/9/2018	20,151	Friday
1/31/2018	2/23/2018	2,791	Friday
1/31/2018			Friday
	3/2/2018	2,681	
1/31/2018	3/9/2018	195	Friday
2/28/2018	3/2/2018	17,327	Friday
2/28/2018	3/9/2018	5,364	Friday
2/28/2018	3/23/2018	6,007	Friday
2/28/2018	3/29/2018	2,019	Thursday
2/28/2018	4/6/2018	162	Friday
3/29/2018	3/29/2018	9,118	Thursday
3/29/2018	4/6/2018	8,202	Frida
3/29/2018	4/13/2018	4,826	Frida
3/29/2018	4/27/2018	2,694	Friday
3/29/2018	5/4/2018	428	Friday
3/29/2018	5/11/2018	8	Friday
4/30/2018	5/4/2018	10,118	Friday
4/30/2018	5/11/2018	4,153	Friday
4/30/2018	5/25/2018	1,529	Friday
4/30/2018	6/1/2018	871	Friday
4/30/2018	6/8/2018	120	Friday
5/31/2018	6/1/2018	11,836	Frida
5/31/2018	6/8/2018	8,494	Frida
5/31/2018	6/22/2018	2,732	Frida
5/31/2018	6/29/2018	3,183	Frida
5/31/2018	7/6/2018	369	Frida
5/31/2018	7/13/2018	12	Frida
6/29/2018	6/29/2018	15,734	Frida
6/29/2018	7/6/2018	10,748	Frida
6/29/2018	7/13/2018	5,325	Frida
6/29/2018	7/27/2018	4,297	Frida
6/29/2018	8/3/2018	1,307	Frida
6/29/2018	8/10/2018	35	Frida
7/31/2018	8/3/2018		Frida
		18,696	
7/31/2018	8/10/2018	8,841	Frida
7/31/2018	8/24/2018	3,975	Frida
7/31/2018	8/31/2018	6,013	Frida
7/31/2018	9/7/2018	813	Frida
8/31/2018	8/31/2018	18,397	Frida
8/31/2018	9/7/2018	13,794	Frida
8/31/2018	9/14/2018	5,625	Frida
8/31/2018	9/28/2018	8,908	Frida
8/31/2018	10/5/2018	861	Frida
8/31/2018	10/12/2018	61	Frida
9/28/2018	9/28/2018	56,006	Frida
9/28/2018	10/3/2018	821	Wednesda
9/28/2018	10/5/2018	7,473	Frida
9/28/2018	10/10/2018	1,327	Wednesda
9/28/2018	10/12/2018	5,086	Frida
9/28/2018	10/17/2018	83	Wednesda
9/28/2018	10/24/2018	357	Wednesda
9/28/2018	10/26/2018	2,948	Frida
9/28/2018	10/31/2018	645	Wednesda
9/28/2018	11/2/2018	532	Frida
0/20/2010	11/2/2018	332	Erida

9/28/2018 11/9/2018

46

Friday

NDX month end Open interest by expiration date (3rd Friday) 2017 NDX month end Open interest by expiration date (3rd Friday) 2018 Jan-May Open interest Open interest Expiration day Month Month Expiration date Expiration date Expiration day 7/31/2017 1/31/2018 8/18/2017 24,113 3rd Friday 2/16/2018 27,891 3rd Friday 7/31/2017 9/15/2017 27.981 3rd Friday 1/31/2018 3/16/2018 22,669 3rd Friday 7/31/2017 10/20/2017 2,492 3rd Friday 1/31/2018 4/20/2018 3,853 3rd Friday 7/31/2017 11/17/2017 456 3rd Friday 1/31/2018 5/18/2018 719 3rd Friday 12/15/2017 1/31/2018 7/31/2017 15.111 3rd Friday 6/15/2018 5.859 3rd Friday 7/31/2017 3/16/2018 1,442 3rd Friday 1/31/2018 7/20/2018 282 3rd Friday 6/15/2018 1/31/2018 8/17/2018 7/31/2017 4.039 3rd Friday 130 3rd Friday 7/31/2017 12/21/2018 2,300 3rd Friday 1/31/2018 9/21/2018 324 3rd Friday 7/31/2017 12/20/2019 550 3rd Friday 1/31/2018 10/19/2018 129 3rd Friday 8/31/2017 9/15/2017 50,869 3rd Friday 1/31/2018 11/16/2018 38 3rd Friday 8/31/2017 10/20/2017 13,347 3rd Friday 1/31/2018 12/21/2018 4,800 3rd Friday 8/31/2017 11/17/2017 3rd Friday 1/31/2018 1/18/2019 4.977 503 3rd Friday 8/31/2017 12/15/2017 17,262 3rd Friday 1/31/2018 12/20/2019 1,346 3rd Friday 8/31/2017 1/19/2018 27 3rd Friday 2/28/2018 3/16/2018 40.931 3rd Friday 8/31/2017 3/16/2018 2/28/2018 4/20/2018 2,010 3rd Friday 9,311 3rd Friday 8/31/2017 6/15/2018 4,338 3rd Friday 2/28/2018 5/18/2018 4,561 3rd Friday 8/31/2017 12/21/2018 2/28/2018 6/15/2018 2,370 3rd Friday 8.878 3rd Friday 2/28/2018 8/31/2017 12/20/2019 689 3rd Friday 7/20/2018 550 3rd Friday 9/29/2017 10/20/2017 26,116 3rd Friday 2/28/2018 8/17/2018 247 3rd Friday 9/29/2017 11/17/2017 14,929 3rd Friday 2/28/2018 9/21/2018 721 3rd Friday 3rd Friday 9/29/2017 12/15/2017 21,838 3rd Friday 2/28/2018 10/19/2018 223 2/28/2018 9/29/2017 1/19/2018 11/16/2018 733 3rd Friday 70 3rd Friday 9/29/2017 2/16/2018 203 3rd Friday 2/28/2018 12/21/2018 4,992 3rd Friday 9/29/2017 3/16/2018 2.439 3rd Friday 2/28/2018 1/18/2019 1.185 3rd Friday 9/29/2017 6/15/2018 4,441 3rd Friday 2/28/2018 12/20/2019 1,618 3rd Friday 9/29/2017 12/21/2018 2,698 3rd Friday 3/29/2018 4/20/2018 26,545 3rd Friday 9/29/2017 12/20/2019 753 3rd Friday 3/29/2018 5/18/2018 12,053 3rd Friday 10/31/2017 34,944 3/29/2018 6/15/2018 11/17/2017 3rd Friday 16,271 3rd Friday 10/31/2017 12/15/2017 3/29/2018 7/20/2018 38,954 3rd Friday 2.087 3rd Friday 10/31/2017 1/19/2018 1.640 3rd Friday 3/29/2018 8/17/2018 1.196 3rd Friday 10/31/2017 2/16/2018 572 3rd Friday 3/29/2018 9/21/2018 2,357 3rd Friday 10/31/2017 3/16/2018 2,885 3/29/2018 10/19/2018 3rd Friday 369 3rd Friday 10/31/2017 4/20/2018 3rd Friday 3/29/2018 11/16/2018 73 3rd Friday 88 10/31/2017 5/18/2018 24 3/29/2018 12/21/2018 5.305 3rd Friday 3rd Friday 10/31/2017 6/15/2018 4,523 3rd Friday 3/29/2018 1/18/2019 1,590 3rd Friday 10/31/2017 7/20/2018 34 3rd Friday 3/29/2018 3/15/2019 82 3rd Friday 10/31/2017 9/21/2018 3rd Friday 3/29/2018 6/21/2019 46 5 3rd Friday 10/31/2017 12/21/2018 3,189 3rd Friday 3/29/2018 12/20/2019 1,822 3rd Friday 10/31/2017 1/18/2019 4/30/2018 5/18/2018 153 3rd Friday 29,138 3rd Friday 4/30/2018 10/31/2017 12/20/2019 804 3rd Friday 6/15/2018 24,790 3rd Friday 11/30/2017 12/15/2017 99,788 3rd Friday 4/30/2018 7/20/2018 5.662 3rd Friday 11/30/2017 1/19/2018 7,223 3rd Friday 4/30/2018 8/17/2018 2.113 3rd Friday 11/30/2017 2/16/2018 2,958 3rd Friday 4/30/2018 9/21/2018 3.612 3rd Friday 11/30/2017 3/16/2018 3.739 3rd Friday 4/30/2018 10/19/2018 520 3rd Friday 4/30/2018 11/30/2017 4/20/2018 152 3rd Friday 11/16/2018 134 3rd Friday 3rd Friday 11/30/2017 5/18/2018 84 3rd Friday 4/30/2018 12/21/2018 5.684 11/30/2017 6/15/2018 4,648 3rd Friday 4/30/2018 1/18/2019 2.060 3rd Friday 11/30/2017 7/20/2018 172 3rd Friday 4/30/2018 3/15/2019 323 3rd Friday 4/30/2018 11/30/2017 8/17/2018 3rd Friday 6/21/2019 209 3rd Friday 38 11/30/2017 9/21/2018 4/30/2018 12/20/2019 72 3rd Friday 1,727 3rd Friday 12/21/2018 3rd Friday 4/30/2018 12/18/2020 3rd Friday 11/30/2017 3,441 118 11/30/2017 1/18/2019 203 3rd Friday 5/31/2018 6/15/2018 43.176 3rd Friday 11/30/2017 12/20/2019 829 3rd Friday 5/31/2018 7/20/2018 14.161 3rd Friday 1/19/2018 5/31/2018 4,483 12/29/2017 22,687 3rd Friday 8/17/2018 3rd Friday 12/29/2017 2/16/2018 5/31/2018 9/21/2018 7,608 5,938 3rd Friday 3rd Friday 12/29/2017 3/16/2018 8,704 3rd Friday 5/31/2018 10/19/2018 625 3rd Friday 12/29/2017 4/20/2018 452 3rd Friday 5/31/2018 11/16/2018 165 3rd Friday 12/29/2017 5/18/2018 143 3rd Friday 5/31/2018 12/21/2018 6.881 3rd Friday 12/29/2017 6/15/2018 4.832 3rd Friday 5/31/2018 1/18/2019 2,642 3rd Friday 12/29/2017 7/20/2018 195 3rd Friday 5/31/2018 2/15/2019 3rd Friday 42 12/29/2017 8/17/2018 3rd Friday 5/31/2018 3/15/2019 441 67 3rd Friday 12/29/2017 9/21/2018 139 3rd Friday 5/31/2018 4/18/2019 1 3rd Friday 12/29/2017 10/19/2018 6 3rd Friday 5/31/2018 6/21/2019 239 3rd Friday 12/29/2017 12/21/2018 3,700 5/31/2018 12/20/2019 1,802 3rd Friday 3rd Friday 12/29/2017 1/18/2019 275 3rd Friday 5/31/2018 12/18/2020 3rd Friday 163 12/29/2017 12/20/2019 3rd Friday 1.127

NDX month end Open interest by expiration date (3rd Friday) 2018 Jun-Sep Expiration date Expiration day Month Open interest 6/29/2018 7/20/2018 64.387 3rd Friday 6/29/2018 8/17/2018 13,800 3rd Friday 6/29/2018 9/21/2018 18,862 3rd Friday 6/29/2018 10/19/2018 3rd Friday 1,244 6/29/2018 11/16/2018 539 3rd Friday 6/29/2018 12/21/2018 7,465 3rd Friday 6/29/2018 1/18/2019 3,364 3rd Friday 6/29/2018 2/15/2019 115 3rd Friday 6/29/2018 3/15/2019 814 3rd Friday 6/29/2018 4/18/2019 130 3rd Friday 6/29/2018 5/17/2019 22 3rd Friday 6/29/2018 6/21/2019 597 3rd Friday 6/29/2018 12/20/2019 2,187 3rd Friday 6/29/2018 12/18/2020 308 3rd Friday 7/31/2018 8/17/2018 33,476 3rd Friday 3rd Friday 7/31/2018 9/21/2018 33,985 7/31/2018 10/19/2018 5,665 3rd Friday 7/31/2018 11/16/2018 2,055 3rd Friday 7/31/2018 12/21/2018 8,674 3rd Friday 7/31/2018 1/18/2019 3,597 3rd Friday 3rd Friday 7/31/2018 2/15/2019 230 7/31/2018 3/15/2019 1,059 3rd Friday 7/31/2018 4/18/2019 160 3rd Friday 7/31/2018 5/17/2019 3rd Friday 31 7/31/2018 6/21/2019 1,223 3rd Friday 7/31/2018 12/20/2019 3,111 3rd Friday 12/18/2020 3rd Friday 7/31/2018 455 8/31/2018 9/21/2018 48,820 3rd Friday 8/31/2018 10/19/2018 17,184 3rd Friday 8/31/2018 11/16/2018 10,662 3rd Friday 12/21/2018 14,992 3rd Friday 8/31/2018 8/31/2018 1/18/2019 4,054 3rd Friday 8/31/2018 2/15/2019 358 3rd Friday 8/31/2018 3/15/2019 4,125 3rd Friday 8/31/2018 4/18/2019 290 3rd Friday 8/31/2018 5/17/2019 3rd Friday 126 8/31/2018 6/21/2019 2,211 3rd Friday 10/18/2019 3rd Friday 8/31/2018 8 8/31/2018 12/20/2019 3,292 3rd Friday 8/31/2018 12/18/2020 619 3rd Friday 34,310 3rd Friday 9/28/2018 10/19/2018 9/28/2018 11/16/2018 15,768 3rd Friday 9/28/2018 12/21/2018 22,638 3rd Friday 5,051 9/28/2018 1/18/2019 3rd Friday 9/28/2018 2/15/2019 548 3rd Friday 9/28/2018 3/15/2019 4,765 3rd Friday 3rd Friday 9/28/2018 4/18/2019 375 9/28/2018 5/17/2019 182 3rd Friday 9/28/2018 6/21/2019 5,897 3rd Friday 9/28/2018 9/20/2019 3rd Friday 68 10/18/2019 72 3rd Friday 9/28/2018

4,444

663

3rd Friday

3rd Friday

9/28/2018

9/28/2018

12/20/2019

12/18/2020

NDX month end Open interest by expiration date (non-3rd Friday)					
Month	Expiration date	Open interest	Expiration day		
7/31/2017	8/4/2017	22,646	Friday		
7/31/2017	8/11/2017	6,450	Friday		
7/31/2017	8/25/2017	4,257	Friday		
7/31/2017	9/1/2017	3,485	Friday		
7/31/2017	9/8/2017	169	Friday		
8/31/2017	9/1/2017	18,582	Friday		
8/31/2017	9/8/2017	18,472	Friday		
8/31/2017	9/22/2017	5,896	Friday		
8/31/2017	9/29/2017	5,307	Friday		
8/31/2017	10/6/2017	3,063	Friday		
8/31/2017	10/13/2017	936	Friday		
9/29/2017	9/29/2017	27,913	Friday		
9/29/2017	10/6/2017	21,190	Friday		
9/29/2017	10/13/2017	9,234	Friday		
9/29/2017	10/27/2017	3,955	Friday		
9/29/2017	11/3/2017	3,888	Friday		
9/29/2017	11/10/2017	648	Friday		
10/31/2017	11/3/2017	31,436	Friday		
10/31/2017	11/10/2017	16,405	Friday		
10/31/2017	11/24/2017	2,454	Friday		
10/31/2017	12/1/2017	3,856	Friday		
10/31/2017	12/8/2017	408	Friday		
11/30/2017	12/1/2017	21,388	Friday		
11/30/2017	12/8/2017	19,469	Friday		
11/30/2017	12/22/2017	6,250	Friday		
11/30/2017	12/29/2017	4,416	Friday		
11/30/2017	1/5/2018	618	Friday		
11/30/2017	1/12/2018	78	Friday		
12/29/2017	12/29/2017	17,780	Friday		
12/29/2017	1/5/2018	17,445	Friday		
12/29/2017	1/12/2018	20,212	Friday		

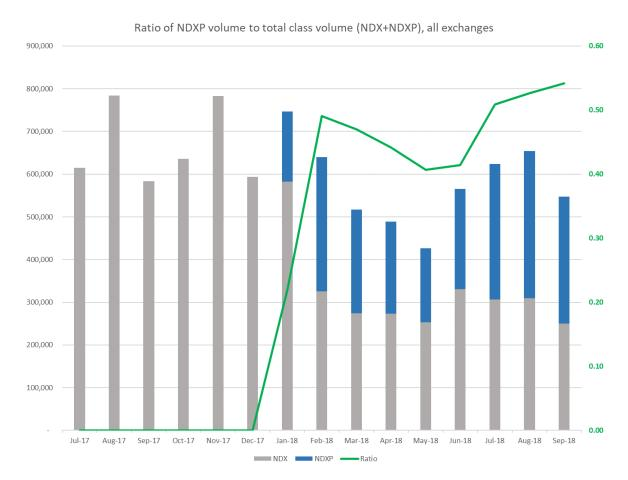
3,244

Friday

12/29/2017 1/26/2018

(5) Ratio of monthly aggregate volume in Weekly Expiration series to total monthly class volume.

Ratio of NDXP volume to total class volume (NDX+NDXP) fluctuated between 40-50% (not including January 2018 when it was 22%), rising just above 50% in September 2018.



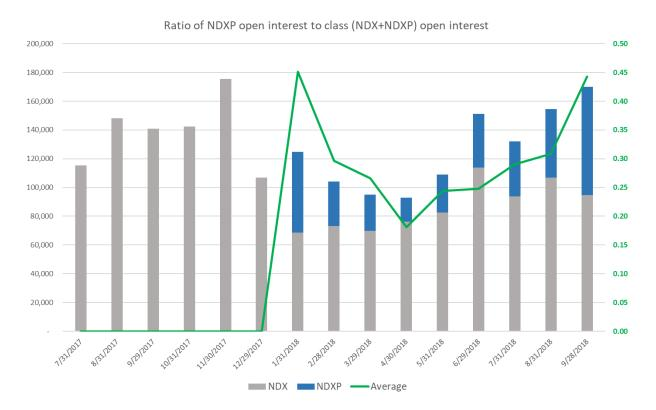
Ratio of NDXP contract volume to class volume

Hatio of Heart	tatio of HDAL contract volume to class volume				
Month	NDX	NDXP	Sum	Ratio	
Jul-17	614,878	0	614,878	0.00	
Aug-17	783,976	0	783,976	0.00	
Sep-17	583,680	0	583,680	0.00	
Oct-17	635,576	0	635,576	0.00	
Nov-17	783,388	0	783,388	0.00	
Dec-17	593,504	0	593,504	0.00	
Jan-18	582,456	163,990	746,446	0.22	
Feb-18	325,908	314,060	639,968	0.49	
Mar-18	273,912	243,016	516,928	0.47	
Apr-18	272,914	216,280	489,194	0.44	
May-18	252,708	173,304	426,012	0.41	
Jun-18	331,264	234,098	565,362	0.41	
Jul-18	306,550	317,458	624,008	0.51	
Aug-18	309,646	344,652	654,298	0.53	
Sep-18	250,670	296,606	547,276	0.54	

Volume Jul 1, 2017 - Sep 30, 2018

(6) Ratio of month-end open interest in each Weekly Expiration series to total class open interest.

Ratio of NDXP open interest to total class open interest (NDX+NDXP) has fluctuated widely, rising to 44% in September 2018.



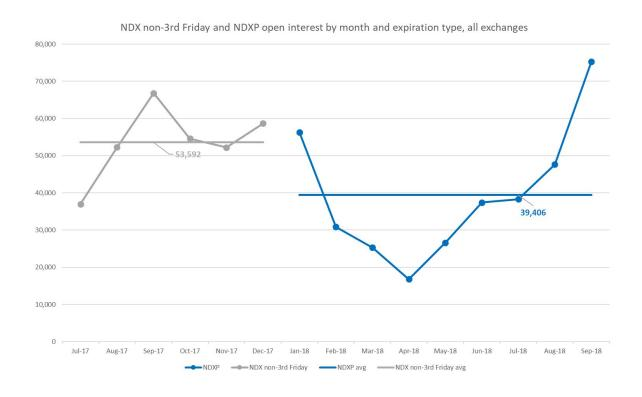
Ratio of NDXP open interest to class open interest Month NDX NDXP Sum Ratio 7/31/2017 115,491 115,491 0.00 8/31/2017 148,145 148,145 0.00 9/29/2017 140,978 140,978 0.00 10/31/2017 142,374 142,374 0.00 175,566 11/30/2017 175,566 0.00 12/29/2017 106,946 0.00 106,946 1/31/2018 68,543 56,330 124,873 0.45 104,166 2/28/2018 30,879 0.30 73,287 3/29/2018 69,796 25,276 95,072 0.27 4/30/2018 76,090 16,791 92,881 0.18 5/31/2018 82,429 26,626 109,055 0.24 6/29/2018 113,834 37,446 151,280 0.25 7/31/2018 93,721 38,338 132,059 0.29 8/31/2018 106,741 47,646 154,387 0.31 9/28/2018 94,781 75,324 170,105 0.44

Monthly Analysis of Weekly Expiration and EOM Trading Patterns

In this annual report, the Exchange analyzed open interest in Weekly Expiration series aggregated by expiration date compared to open interest in near-term standard Expiration Friday a.m.-settled series in order to determine whether users are shifting positions from standard series to Weekly Expiration series. Nasdaq has no data on other weekly p.m. settled products from other exchanges to compare open interest with these options in order to determine whether users are shifting positions from other weekly or monthly p.m.-settled products to the Weekly Expiration series. Declining open interest in standard series or the weekly p.m.-settled products of other exchanges accompanied by rising open interest in Weekly Expiration series would suggest that users are shifting positions.

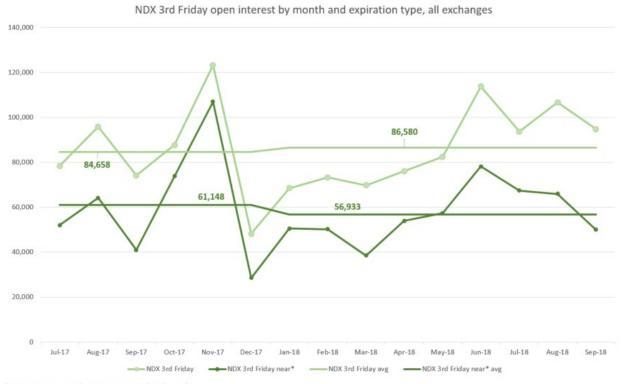
Open interest trends:

After the introduction of NDXP and discontinuation of non-3rd Friday NDX contracts, open interest shifted from NDX regular Friday expirations to NDXP. Average month-end open interest fell from 53,592 contracts in NDX during Jul-Dec 2017 to 39,406 contracts in NDXP during Jan-Sept 2018. NDXP average open interest has grown since hitting a low in April 2018. It passed 70,000 contracts at the end of October 2018.



Open interest in the full range of 3rd Friday NDX contracts has not changed significantly since the introduction of NDXP. Average open interest before the introduction was 84,658 contracts. Open interest after the introduction has been 86,580. Open interest in near-term 3rd Friday NDX contracts

(expiring within 7 weeks) fell slightly after the introduction of NDXP. Month-end open interest in 3rd Friday NDX fell from 61,148 to 56,933 contracts, a 7% decline.



*NDX contracts with expirations within 7 weeks

Clearly users shifted positions from discontinued NDX non-3rd Friday expiration contracts to NDXP. Any shift from 3rd Friday NDX contracts to NDXP is limited at most. First, NDXP does not compete directly with 3rd Friday expirations. Second, NDX 3rd Friday open interest has changed very little since the introduction of NDXP. Third, NDXP average open interest has so far been below the average open interest in NDX non-3rd Friday expiration contracts.

NDX and NDXP open interest at end of month, by expiration type, all exchanges

Month	NDXP	NDX 3rd Friday	NDX 3rd Friday near*	NDX non-3rd Friday	NDX Total
7/31/2017		78,484	52,094	37,007	115,491
8/31/2017		95,889	64,216	52,256	148,145
9/29/2017		74,150	41,045	66,828	140,978
10/31/2017		87,815	73,898	54,559	142,374
11/30/2017		123,347	107,011	52,219	175,566
12/29/2017		48,265	28,625	58,681	106,946
1/31/2018	56,330	68,543	50,560		68,543
2/28/2018	30,879	73,287	50,242		73,287
3/29/2018	25,276	69,796	38,598		69,796
4/30/2018	16,791	76,090	53,928		76,090
5/31/2018	26,626	82,429	57,337		82,429
6/29/2018	37,446	113,834	78,187		113,834
7/31/2018	38,338	93,721	67,461		93,721
8/31/2018	47,646	106,741	66,004		106,741
9/28/2018	75,324	94,781	50,078		94,781

^{*}NDX contracts with expirations within 7 weeks